ZANEEN.

RALPH PORTABLE

E84333

base number

1. To build a product code in our configurator select the specify button on the base model # product page

2. To build a manual product code on this datasheet choose from the options listed below in blue font and add the suffix to the base model #

GENERAL

Series: Ralph	
Brand: Panzeri	
Division: Exterior	
Mounting Type: Portable	
Mounting Location: Table	
Subcategory: Ambient	
PHYSICAL	
Shape: Dome	
Diameter (mm): 350	
Diameter (in): 13 ³ / ₄	
Height (mm): 580	
Height (in): 22 ¹³ / ₁₆	
Light Distribution: Direct / Indirect	
Weight (kg): 3.36	
Weight (lbs): 7.40	
Diffuser: Metallized Brown Synthetic Rattan and Clear PMMA	
Fixture Finish: MEB	
Fixture Material: Synthetic Rattan	
ELECTRICAL	
Number of Lamps: 1	
Lamp Type: LED Retrofit	
Lamp Shape: A19	
Bulb Included: Bulb Not Included	
Total Output Wattage (W): 7	
Max. Wattage Per Lamp (W): 7	

Input Voltage (V): 120Vac Direct Line

Lamp Base: E26

OPTICAL

RATINGS AND CERTIFICATIONS

Certified By: CSA Certified to UL and CSA Standards IP rating: IP65

Ρ	ROJECT
Т	/PE
s	PECIFIER
ç	UANTITY
D	ATE





280mm 11"

E

Zaneen Group Inc. © 2024, T 1800-388-3382, F 416-247-9319, www.zaneen.com

Available for International specifications by adding 'INT' at the end of the existing Model #. For assistance on 'custom' specifications, contact zteam@zaneen.com.

In a constant effort to supply the best product, we reserve the right to change specifications or materials without notice. The most recent specification sheets are found at zaneen.com

ZANEEN_®

RALPH PORTABLE

E84334

base number

1. To build a product code in our configurator select the specify button on the base model # product page

2. To build a manual product code on this datasheet choose from the options listed below in blue font and add the suffix to the base model #

GENERAL

Series: Ralph	
Brand: Panzeri	
Division: Exterior	
Mounting Type: Portable	
Mounting Location: Floor	
Subcategory: Ambient	
PHYSICAL	
Shape: Dome	
Diameter (mm): 350	
Diameter (in): 13 ³ / ₄	
Height (mm): 1150	
Height (in): 45 ¼	
Light Distribution: Direct / Indirect	
Weight (kg): 3.41	
Weight (lbs): 7.51	
Diffuser: Metallized Brown Synthetic Rattan and Clear PMMA	
Fixture Finish: MEB	
Fixture Material: Synthetic Rattan	
ELECTRICAL	
Number of Lamps: 1	
Lamp Type: LED Retrofit	
Lamp Shape: A19	
Bulb Included: Bulb Not Included	
Total Output Wattage (W): 7	

rotat output matage (m/r	
Max. Wattage Per Lamp (W): 7	
Lamp Base: E26	
Input Voltage (V): 120Vac Direct Line	

LED OPTICAL


RATINGS AND CERTIFICATIONS

Certified By: CSA Certified to UL and CSA Standards IP rating: IP65

PROJECT			
ТҮРЕ			
SPECIFIER			
QUANTITY			
DATE			



Ø350mm 13 3/4"



Zaneen Group Inc. © 2024, T 1800-388-3382, F 416-247-9319, www.zaneen.com

Available for International specifications by adding 'INT' at the end of the existing Model #. For assistance on 'custom' specifications, contact zteam@zaneen.com.

F

In a constant effort to supply the best product, we reserve the right to change specifications or materials without notice. The most recent specification sheets are found at zaneen.com

ZANEEN_®

RALPH PORTABLE

E84335

base number

1. To build a product code in our configurator select the specify button on the base model # product page

2. To build a manual product code on this datasheet choose from the options listed below in blue font and add the suffix to the base model #

GENERAL

	Series: Ralph
	Brand: Panzeri
	Division: Exterior
	Mounting Type: Portable
	Mounting Location: Floor
	Subcategory: Ambient
	PHYSICAL
	Shape: Dome
	Diameter (mm): 550
	Diameter (in): 21 ½
	Height (mm): 1900
	Height (in): 74 ¹³ / ₁₆
	Light Distribution: Direct / Indirect
1	Weight (kg): 9.25
1	Weight (lbs): 20.39
	Diffuser: Clear PMMA
	Fixture Material: Synthetic Rattan
	ELECTRICAL
	Number of Lamps: 1
	Lamp Type: LED Retrofit
	Lamp Shape: A19
	Rulb Included: Rulb Net Included

Bulb Included: Bulb Not Included Total Output Wattage (W): 7 Max. Wattage Per Lamp (W): 7 Lamp Base: E26 Input Voltage (V): 120Vac Direct Line

LED

OPTICAL


RATINGS AND CERTIFICATIONS

Certified By: CSA Certified to UL and CSA Standards IP rating: IP65

PROJECT			
ТҮРЕ			
SPECIFIER			
QUANTITY			
DATE			



Ø500mm 13 3/4"



F

Available for International specifications by adding 'INT' at the end of the existing Model #. For assistance on 'custom' specifications, contact zteam@zaneen.com.

ZANEEN_®

RALPH PORTABLE

E84340

base number

1. To build a product code in our configurator select the specify button on the base model # product page

2. To build a manual product code on this datasheet choose from the options listed below in blue font and add the suffix to the base model #

GENERAL

Series: Ralph	
Brand: Panzeri	
Division: Exterior	
Mounting Type: Portable	
Mounting Location: Floor	
Subcategory: Ambient	
PHYSICAL	
Shape: Dome	
Diameter (mm): 350	
Diameter (in): 13 ³ / ₄	
Height (mm): 1150	
Height (in): 45 ¼	
Light Distribution: Direct / Indirect	
Weight (kg): 3.84	
Weight (lbs): 8.46	
Diffuser: Metallized Brown Synthetic Rattan and Clear PMMA	
Fixture Finish: MEB	
Fixture Material: Synthetic Rattan	
ELECTRICAL	
Number of Lamps: 1	
Lamp Type: LED Retrofit	
Lamp Shape: A19	
Bulb Included: Bulb Not Included	
Total Output Wattage (W): 7	
Max. Wattage Per Lamp (W): 7	

Lamp Base: E26

Input Voltage (V): 120Vac Direct Line

LED

OPTICAL

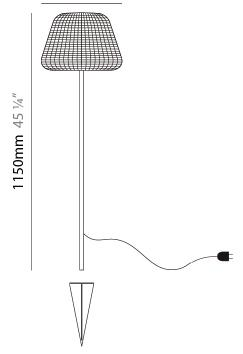
RATINGS AND CERTIFICATIONS

Certified By: CSA Certified to UL and CSA Standards IP rating: IP65

PROJECT			
TYPE			
SPECIFIER			
QUANTITY			
DATE			



Ø350mm 13 3/4"



Available for International specifications by adding 'INT' at the end of the existing Model #. For assistance on 'custom' specifications, contact zteam@zaneen.com.

F

In a constant effort to supply the best product, we reserve the right to change specifications or materials without notice. The most recent specification sheets are found at zaneen.com



RALPH COLOR FINISH CHART

PROJECT

PROJE	ECT				
TYPE					
SPECI	FIER				
QUAN	TITY				
DATE					
	ТІТҮ				

Fixture Finish

Metallized Brown - MEB



Digital: Not all screens are calibrated the same, and therefore, colors will appear differently between screens. Physical: When texture is involved, there will be variations in color, character and tone within a product series and between product families.



Available for International specifications by adding 'INT' at the end of the existing Model #. For assistance on 'custom' specifications, contact zteam@zaneen.com. In a constant effort to supply the best product, we reserve the right to change specifications or materials without notice. The most recent specification sheets are found at zaneen.com

ZANEEN.

RALPH

PROJECT

TYPE

SPECIFIER

QUANTITY

DATE

LEGEND

↓	floor-mounted	¥	pivotable	\circledast	special LED (upon request) RGB, RGBW, tunable, gold+, meat+, art+, fashion+
$\overline{}$	wall and ceiling: recessed and surface mounted	3	rotating	\bigcirc	warm dim / natural dimming LED
Î	ceiling-mounted and wall-mounted	Œ	illuminate tilted	Ø	rechargeable battery powered
\rightarrow	wall-mounted	T	color of suspension cable	1111 1100	fixture with natural vivid LED (upon request)
Y	omni-directional light distribution	+	length of suspension cable	CRI	color rendering index
À	direct light distribution	\Box	reflector degree selection	€К	color temperature
	direct/indirect light distribution	s s	super spot	LM	lumen (luminous flux)
$\mathbf{\mathbf{x}}$	indirect light distribution	Å	lens	₩.	efficacy (lumens per watt)
	asymmetric light distribution	8	lens pack	UGR	Unified Glare Rating (UGR) range from 5-40
	aura light distribution	0	shine ring	318	marine grade (AISI 316 stainless steel)
R	round wall or ceiling cut-out	\odot	integrated shine ring with diffuser	٢	walk on
5	square wall or ceiling cut-out	Ó	free individual colors 01-29	۲	drive on
୶ୖୣୣୖ୶	the supplied jig specifies the cutout dimensions	Ċ	individual colors: 00 (free of charge), 01-25 (extra charge)	O SC	Dark Sky Compliance
(++) M++	minimum distance (meters) lamp - object	۲	luminaire part to be colored (F1)	Ġ	Americans with Disabilities Act (less than 4" off the wall located between 27"-84" from floor)
£	recessed depth		luminaire part to be colored (F2)		lamp protected against explosion
1	ceiling thickness in mm		luminaire part to be colored (F3)		blown glass using traditional methods by master glass blower
	ceiling thickness selection		luminaire part to be colored (F4)	(ه)	acoustic material
	dimmable DP (phase), DV (0-10V), DD (dali), DS (step-dim)		luminaire part to be colored (F5)		protection class I, protection insulation
~	included or excluded LED driver/transformer/ control gear		color of 3-circuit adaptor		protection class II, protection insulation
স	separately switchable	\odot	indirect diffuser		ETL Certified to UL and CSA Standards
シリ	sensor	D	direct diffuser	c (U) us	UL Certified to UL and CSA Standards
	remote control	$\boldsymbol{\Theta}$	ball-proof (upon request)	S .	CSA Certified to UL and CSA Standards
2	available upon request	U	accessory	(\mathbf{Z})	Certified for North American Standards

IP RATING

IP20	protected against ingress of solid bodies greater than 12.5mm (finger)
IP33	protected against ingress of solid bodies greater than 2.5mm protected against sprays of water up to 60 degrees from the vertical (rain)
1940	protected against ingress of solid bodies greater than 1mm (wire) no protection against the ingress of moisture
IP43	protected against ingress of solid bodies greater than 1mm (wire) protected against sprays of water up to 60 degrees from the vertical (rain)
IP44	protected against ingress of solid bodies greater than 1mm (wire) protected against water splashed from all directions
IP54	protected against limited ingress of dust (wet rooms/covered outdoor areas) protected against water splashed from all directions
1965	protected against ingress of dust protected against jets of water
1966	protected against ingress of dust protected against powerful jets of water or heavy seas
IP67	protected against ingress of dust protected against immersion of water between 15cm - 1m for 30 minutes
IP68	protected against ingress of dust protected against immersion of water under pressure for long periods

IK RATING

КОТ	protected against 0.14 joules impact (equivalent to 0.25kg mass dropped from 56mm above the surface)
КО2	protected against 0.2 joules impact (equivalent to 0.25kg mass dropped from 80mm above the surface)
КОЗ	protected against 0.35 joules impact (equivalent to 0.25kg mass dropped from 140mm above the surface)
КО4	protected against 0.5 joules impact (equivalent to 0.25kg mass dropped from 200mm above the surface)
КО5	protected against 0.7 joules impact (equivalent to 0.25kg mass dropped from 280mm above the surface)
КОб	protected against 1 joules impact (equivalent to 0.25kg mass dropped from 400mm above the surface)
IK07	protected against 2 joules impact (equivalent to 0.5kg mass dropped from 400mm above the surface)
КОВ	protected against 5 joules impact (equivalent to 1.7kg mass dropped from 300mm above the surface)
1609	protected against 10 joules impact (equivalent to 5.0kg mass dropped from 200mm above the surface)
К10	protected against 20 joules impact (equivalent to 5.0kg mass dropped from 400mm above the surface)

May 18, 2024, 10:20 pm